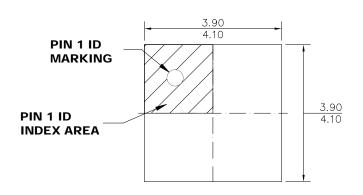
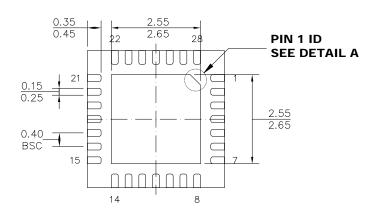
PACKAGE OUTLINE DRAWING FOR 28L QFN (4X4MM) MF-PO-D-0152 revision 0.0



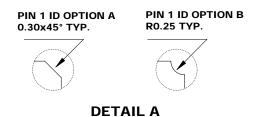


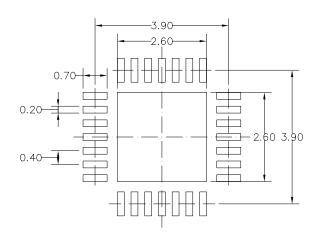
TOP VIEW

BOTTOM VIEW



SIDE VIEW





RECOMMENDED LAND PATTERN

NOTE:

- 1) ALL DIMENSIONS ARE IN MILLIMETERS.
- 2) EXPOSED PADDLE SIZE DOES NOT INCLUDE MOLD FLASH.
- 3) LEAD COPLANARITY SHALL BE 0.10 MILLIMETERS MAX.
- 4) DRAWING CONFORMS TO JEDEC MO-220.
- 5) DRAWING IS NOT TO SCALE.